
Unveiling the Secrets of Multiple Choice Standard Format Answers: A Guide for Ages 10-11




Are you a parent or teacher of a 10 or 11-year-old child? Is your child going through the thrilling yet challenging phase of learning new subjects? One common assessment method used in educational settings is the multiple-choice format. In this article, we will deep dive into the world of multiple-choice standard

format answers for children in the 10-11 age group, providing valuable insights and tips to help them conquer this testing format with confidence.

The Importance of Multiple Choice Standard Format Answers

Multiple-choice questions are a widely used evaluation technique due to their various advantages. They not only allow educators to assess a child's understanding and comprehension but also help in providing accurate and standardized results. Moreover, these questions enhance critical thinking skills, improve decision-making capabilities, and familiarize children with test-taking strategies that can prove beneficial throughout their academic journey.



11+ Verbal Reasoning Practice Test Papers 4, 5 &6: Multiple-Choice & Standard Format Answers(Ages 10-11: Years 5 & 6)

by Swot Tots Publishing Ltd (Kindle Edition)

★ ★ ★ ★ ★ 5 out of 5

Language : English

File size : 745 KB Text-to-Speech : Enabled Enhanced typesetting: Enabled Word Wise : Enabled Print length : 219 pages Lending : Enabled Screen Reader : Supported Paperback : 93 pages Item Weight : 5.3 ounces

Dimensions : 6 x 0.24 x 9 inches



Understanding the Components of a Multiple Choice Question

Before delving into the art of answering multiple-choice questions, it is crucial to understand the structure of these questions. Standard multiple-choice questions consist of four key components:

- Question Stem: This portion presents the problem or inquiry the child needs to address.
- Options: Typically, four alternatives are provided as plausible answers.
- Correct Answer: Only one option is correct, and the child needs to identify it.
- Distractors: These are the incorrect but plausible options that aim to challenge the child's knowledge and understanding.

Effective Strategies for Answering Multiple Choice Questions

1. Read the Question Thoroughly

Encourage your child to read the question stem carefully before examining the options. This initial step ensures a clear understanding of what the question is asking and helps eliminate any confusion.

2. Evaluate Each Option

Advise your child to analyze each option individually, without immediately selecting the first seemingly correct answer. They should consider each option against their knowledge of the subject matter before making a choice.

3. Use Process of Elimination

The process of elimination is a powerful strategy for narrowing down the options. Start by identifying any obviously incorrect answers, and then focus on evaluating the remaining options more closely. This technique improves the chances of selecting the correct answer.

4. Trust Your Gut Feeling

Sometimes, a child's intuition can guide them towards the right answer when they are torn between multiple options. Encourage them to trust their instincts if they cannot confidently determine the correct answer through logical analysis alone.

Preparing for Multiple Choice Standard Format Answers

Adequate preparation is crucial when it comes to performing well in multiplechoice assessments. Here are a few tips to help your child excel:

1. Familiarize with Different Question Types

Multiple-choice questions can have various formats, such as true/false, select all that apply, or even matching exercises. Familiarize your child with different question types to ensure they are well-prepared for any scenario.

2. Practice Regularly

Consistent practice is the key to success. Incorporate regular multiple-choice practice sessions into your child's study routine to help them become comfortable with the format and boost their confidence.


3. Encourage Time Management

Time management is crucial during exams. Advise your child to allocate a specific amount of time to each question, ensuring they have sufficient time to review their answers before the test ends.

4. Seek Professional Assistance

If you feel your child needs additional support, consider seeking the help of a tutor or educational institute that specializes in test preparation and multiplechoice strategies. Professional guidance can greatly enhance their learning experience.

The multiple-choice standard format is an essential part of the education system, testing a child's knowledge and critical thinking skills. By understanding the structure of multiple-choice questions and utilizing effective strategies, children aged 10-11 can confidently navigate this assessment method. Encourage your child to practice regularly, seek assistance, and approach these exams with a positive mindset. With the right guidance and preparation, they will be well-equipped to excel in multiple-choice tests and achieve academic success.



11+ Verbal Reasoning Practice Test Papers 4, 5 &6: Multiple-Choice & Standard Format Answers(Ages 10-11: Years 5 & 6)

by Swot Tots Publishing Ltd (Kindle Edition)


 $\uparrow \uparrow \uparrow \uparrow \uparrow \uparrow \uparrow \downarrow 5$ out of 5 Language : English File size : 745 KB Text-to-Speech : Enabled Enhanced typesetting: Enabled Word Wise : Enabled Print length : 219 pages : Enabled Lendina Screen Reader : Supported Paperback : 93 pages Item Weight : 5.3 ounces

Dimensions : 6 x 0.24 x 9 inches



Ideal for candidates aged 10-11 in the final stages of preparing for the 11+ and other selective secondary school entrance exams containing the Verbal

Reasoning element, this volume contains three Verbal Reasoning Practice Test Papers. Each Paper consists of 80 unrepeated questions, representative of the question types used in actual examinations. The volume also includes the complete answers for all three tests; step-by-step explanations for every answer; and selected glossaries. FREE MULTIPLE-CHOICE & STANDARD FORMAT ANSWER BOOKLETS for all 3 Tests are downloadable from our website.




The Mesmerizing Artistry of Jack Jostes: A Glimpse into the Enigmatic World of Fave Art

Art has always been a means of expressing oneself. It allows individuals to bring their imagination to life, enabling them to communicate emotions, perspectives, and stories...




First Wolf One Wolf: The Untold Story of Survival and Loyalty

Once upon a time in the deep wilderness, where nature's symphony reigns supreme, a tale of survival and loyalty unfolded. This captivating story introduces us to the enigmatic...



Unveiling the Secrets of Multiple Choice Standard Format Answers: A Guide for Ages 10-11

Are you a parent or teacher of a 10 or 11-year-old child? Is your child going through the thrilling yet challenging phase of learning new subjects? One...



Unveiling the Secret Heroes: Bus Ancillary Vehicles Rule the Roads

The Incredible Efficiency of Bus Ancillary Vehicles When we think of public transportation, our minds often drift to the prominent buses navigating the bustling...




Discover the Time and the Tapestry: A Captivating William Morris Adventure!

Step into the enchanting world of William Morris, where time and intricate tapestries intertwine to create a mesmerizing adventure. Join us on a journey through...



How To Party On Instagram - The Ultimate Guide

Instagram has become more than just a photo-sharing platform - it has transformed into a virtual party destination. With millions of users...



Juliet Dream Takes Flight England 1339: Discovering the Enchanting Girlhood Journeys Collection

Have you ever wondered what life was like for young girls centuries ago? Well, wonder no more! The fascinating Girlhood Journeys Collection has recently unveiled its latest...



More Than 20 Handmade Wool Creatures To Stitch

Are you a fan of crafting and looking for a new project to channel your creativity? Look no further! In this article, we present to you more than 20 adorable...