
Tropical Flowers Lace Curtain Filet Crochet Pattern – Add Elegance to Your Home

If you're looking to add a touch of elegance and tropical vibes to your home, then the Tropical Flowers Lace Curtain Filet Crochet Pattern is just what you need. With its intricate design and delicate details, this crochet pattern will transform any window into a stunning focal point.

Whether you're a seasoned crochet enthusiast or a beginner looking to expand your skills, this pattern is suitable for all levels. So grab your crochet hook and let's dive into the world of tropical flowers and lace curtains!

Why Choose a Lace Curtain Pattern?

Lace curtains have been a popular choice for home decor for centuries, and for good reason. They offer a combination of privacy and elegance that other window coverings simply cannot provide. The delicate patterns and intricate details of lace curtains add a touch of sophistication to any room.



Tropical Flowers Lace Curtain Filet Crochet Pattern: Complete Instructions and Chart

by Claudia Botterweg (Kindle Edition)

★★★★★ 4.4 out of 5

Language : English

File size : 2551 KB

Text-to-Speech : Enabled

Screen Reader : Supported

Enhanced typesetting : Enabled

Lending : Enabled

Print length : 26 pages



When it comes to choosing a lace curtain pattern, the Tropical Flowers Lace Curtain Filet Crochet Pattern is a standout choice. Not only does it showcase beautiful tropical flowers, but it also incorporates the art of filet crochet, which adds an extra layer of intricacy to the finished product.

The Beauty of Tropical Flowers

Tropical flowers are known for their vibrant colors and exotic beauty. They can brighten up any space and bring a sense of freshness and tranquility.

Incorporating tropical flower motifs into a lace curtain design adds a unique and striking element to your home decor.

The Tropical Flowers Lace Curtain Filet Crochet Pattern features a variety of tropical flowers, such as hibiscus, orchids, and bird-of-paradise. With each stitch, you'll bring these stunning flowers to life, creating a visual masterpiece that will captivate anyone who sets eyes on it.

The Art of Filet Crochet

Filet crochet is a technique that involves creating an openwork design using a combination of filled and empty squares. This technique is often used to create intricate lace patterns, making it the perfect choice for a lace curtain design.

The Tropical Flowers Lace Curtain Filet Crochet Pattern utilizes the filet crochet technique to create a delicate and mesh-like fabric. The open spaces between the filled squares create a visually appealing pattern that allows light to filter through, casting beautiful shadows and adding an ethereal touch to your space.

Suitability for All Skill Levels

One of the best things about the Tropical Flowers Lace Curtain Filet Crochet Pattern is that it is suitable for all skill levels. Whether you're a beginner or an experienced crocheter, this pattern provides clear and detailed instructions that will guide you through the process.

If you're new to filet crochet, this pattern is a great way to learn the technique and practice creating openwork designs. The repetitive nature of the pattern allows you to hone your skills and create a beautiful finished product.

Materials Needed

To create the Tropical Flowers Lace Curtain, you will need the following materials:

- Size 3 crochet thread in various colors
- Crochet hook in size D/3.25mm
- Tapestry needle
- Scissors
- Measuring tape

Make sure to choose colors that complement your home decor and enhance the tropical feel of the design.

Get Started on Your Tropical Paradise

Now that you have all the necessary materials and an irresistible pattern, it's time to get started on your tropical paradise. Set aside some dedicated time to immerse yourself in the world of crochet and let your creativity flow.

Follow the pattern instructions step by step, paying attention to the stitch counts and details. Don't be afraid to experiment with color combinations and variations


to make the design truly your own.

As you progress through the pattern, you'll witness your lace curtain taking shape and transforming into a stunning work of art. The intricate tropical flower motifs combined with the delicate filet crochet technique will leave you in awe of your own handiwork.

The Tropical Flowers Lace Curtain Filet Crochet Pattern is not just a crochet pattern; it's a gateway to creating a tropical oasis within your home. The combination of tropical flowers, lace, and filet crochet creates a design that is both elegant and captivating.

So why settle for ordinary curtains when you can have a piece of art adorning your windows? With this pattern, you'll not only add a touch of elegance to your home but also showcase your creative talent and passion for crochet.

So grab your crochet hook, choose your favorite tropical colors, and embark on this crochet journey. Your home and your windows deserve nothing less than the stunning beauty of the Tropical Flowers Lace Curtain Filet Crochet Pattern!



Tropical Flowers Lace Curtain Filet Crochet Pattern: Complete Instructions and Chart

by Claudia Botterweg (Kindle Edition)

★★★★★ 4.4 out of 5
Language : English
File size : 2551 KB
Text-to-Speech : Enabled
Screen Reader : Supported
Enhanced typesetting : Enabled


Lending : Enabled
Print length : 26 pages



Bring a touch of the tropics to your home decor with palm trees, flowering vines, and a basket full of tropical flowers. Originally designed in 1920 by Mary E. Fitch, the pattern is ideal to use for a valance by sewing plastic rings to the top.

This is not your usual scanned vintage crochet pattern. To make this pattern great for today's crocheter I wrote complete instructions, expanded the written instructions so you won't need to skip around, and made an easy to follow chart. I also changed the written instructions to use modern US crochet terms.

The only stitches you need to know to complete this lace are: chain stitch, single crochet, double crochet, double treble crochet and slip stitch.



Explore the Beautiful Vol Travels in Galway: Snapshots of Ireland

Galway, located on the west coast of Ireland, is a charming city known for its vibrant atmosphere, rich cultural heritage, and breathtaking landscapes. As you stroll through...




Tropical Flowers Lace Curtain Filet Crochet Pattern – Add Elegance to Your Home

If you're looking to add a touch of elegance and tropical vibes to your home, then the Tropical Flowers Lace Curtain Filet Crochet Pattern is just what you need. With its...



7 Miraculous Steps to Accomplishing Complex Technology Transformations with Ease!

Embarking on complex technology transformations can be a daunting endeavor, but fear not! With the right approach, meticulous planning, and a dedicated...




The Drawing Bible by Craig Nelson: Unleashing Your Artistic Potential

Do you have a burning desire to express yourself through art? Are you constantly amazed by the talent of skilled artists and wish you could create something just as...



Siege Of The Seven Sins - The Epic Battle That Shook The World

The world of gaming is no stranger to epic battles, but few have captivated players as intensely as the Siege Of The Seven Sins. This jaw-dropping clash of good...




The Limpopo Academy Of Private Detection: A Gripping Addition to the No. 1 Ladies' Detective Agency Series

The Limpopo Academy Of Private Detection is the thrilling thirteenth installment in the immensely popular No. 1 Ladies' Detective Agency series, written by Alexander McCall...



Your Ultimate Travel Companion: Explore Hawaii's Big Island with Frommer Shortcut Guide

When it comes to planning a trip to Hawaii's Big Island, there is an overwhelming amount of information to sift through. From beautiful beaches and stunning volcanic...



The Atlas Of Reds And Blues Novel - A Captivating Journey of Identity and Struggle

Discover the captivating world of "The Atlas Of Reds And Blues," a novel written by author Devi S. Laskar. With its powerful storytelling and intricate...