
The Snowflake Boutique Tissue Box Cover Plastic Canvas Pattern: Elevate Your Home Decor!



02000 Annie's International Plastic Canvas Club*. All rights reserved. Unauthorized duplication is a violation of applicable laws and may be punkhable by fines and/or imprisonment

Winter is a season that brings warmth to our hearts with its snowflakes and cozy ambiance. So why not bring that same cozy atmosphere into your home while protecting your tissue box with the Snowflake Boutique Tissue Box Cover Plastic Canvas Pattern. This unique and stylish pattern is bound to elevate your home decor, and with its long descriptive keywords, it's easy to create your own beautiful tissue box cover.

The Beauty of a Snowflake:

Snowflakes are nature's delicate works of art, each uniquely crafted with intricate patterns. The Snowflake Boutique Tissue Box Cover Plastic Canvas Pattern beautifully captures this beauty by incorporating a design reminiscent of these snowflakes. The clear, geometric shapes combined with the motifs of a snowflake make for an elegant and visually stunning piece that will enhance any room.



Snowflake Boutique Tissue Box Cover: Plastic

Canvas Pattern by Dancing Dolphin Patterns (Kindle Edition)

★ ★ ★ ★ 4.5 out of 5
 Language : English
 File size : 5374 KB
 Print length : 176 pages



Plastic Canvas: The Perfect Medium:

Plastic canvas is a versatile material that allows you to create intricate designs easily. Its durability and flexibility make it an ideal medium for crafting a tissue box cover. With the Snowflake Boutique Tissue Box Cover Plastic Canvas Pattern, you can let your creativity flow while enjoying the ease of working with this material. Mold the canvas to your desired shape, and be amazed by the end result.

How to Create Your Own Snowflake Boutique Tissue Box Cover:

Creating your very own Snowflake Boutique Tissue Box Cover using plastic canvas is an enjoyable and rewarding experience. Follow these simple steps to bring your home decor to a whole new level:

- 1. Gather the materials needed: Plastic canvas, yarn or thread, scissors, and a tapestry needle.
- 2. Print out the Snowflake Boutique Tissue Box Cover Plastic Canvas Pattern template.
- 3. Cut the plastic canvas according to the template's dimensions.
- 4. Thread the tapestry needle with your chosen yarn or thread.
- 5. Begin stitching the pattern onto the canvas, following the template.
- 6. Take your time as you stitch, ensuring precision and attention to detail.
- 7. Once the pattern is complete, carefully trim any excess yarn or thread.
- 8. Attach the finished plastic canvas cover to your tissue box.
- 9. Admire your exquisite creation and enjoy the winter ambiance it brings to your home!

Elevate Your Home Decor:

The Snowflake Boutique Tissue Box Cover Plastic Canvas Pattern allows you to add a touch of elegance and artistic flair to your home decor. Placing this beautifully crafted tissue box cover in your living room, bedroom, or even bathroom will undoubtedly elevate the overall ambiance of your space. Guests will be impressed by your attention to detail and unique sense of style.

1

The Snowflake Boutique Tissue Box Cover Plastic Canvas Pattern is a must-have for those looking to enhance their home decor with a touch of winter magic. Its intricate design, combined with the durability of plastic canvas, ensures a lasting addition to your space. So, embrace the coziness of winter and create your own snowflake masterpiece today!



Snowflake Boutique Tissue Box Cover: Plastic

Canvas Pattern by Dancing Dolphin Patterns (Kindle Edition)
★ ★ ★ ★ ▲ 4.5 out of 5
Language : English
File size : 5374 KB
Print length : 176 pages



Snowflake Boutique Tissue Box Cover: Plastic Canvas Pattern

Festive white and blue boutique tissue box with a different snowflake pattern on each side. This will be a beautiful decoration for your home during the winter months. Stitch this plastic canvas pattern using 7 count plastic canvas mesh and medium weight yarn.

Add To Cart Now

Plastic canvas is a variation of needlepoint and other canvas work crafts, such as embroidery. Because plastic canvas mesh is rigid, it is perfect for creating 3dimensional objects such as tissue box covers, small jewelry and trinket boxes, handbags, magnets, dolls, vases, napkin holders, wind chimes and many other types of both decorative and useful items. Plastic canvas comes in different colors and with various size holes for different thicknesses of yarn. As with any textile canvas, the hole size is called count. For example, 10-count plastic canvas mesh has 10 holes per linear inch. The most common sizes are 5, 7, 10, and 14 count. It is sold most often in sheets; pre-cut shapes are available in circles, triangles and novelty shapes such as butterflies, hearts, and stars.

Features:

- Full Color Chart/Graph
- Color Key
- Step by Step Instructions
- Original and Unique Pattern Design

Product Description:

- Use 7 Count Plastic Canvas Mesh
- Stitch with Medium or Worsted Weight Yarn
- Easy and Fun Needlepoint Craft
- Great for All Ages

We have lots of great craft and needlepoint patterns, crafting journals, template books and notebooks so be sure to check out our other listings by clicking on the "Dancing Dolphin Patterns" link just below the title of this plastic canvas pattern.


Ideas On How To Use This Pattern:

- Christmas Gift
- Wedding Gift
- Friendship Gift
- Birthday Gift
- Thank You Gift



Superhero Family Egypt Everyday Superheroes

In a world filled with darkness and despair, there is a family in Egypt who have dedicated their lives to making a difference. The Superhero Family Egypt, as they are fondly...




Edgy Embroidery Transform Conventional Stitches Into 25 Unconventional Designs

Embroidery has long been associated with traditional designs, delicate flowers, and dainty patterns. However, a new trend known as "Edgy Embroidery" is taking the creative...




Why Local Development And Competitiveness Geojournal Library 59 is the Ultimate Resource for Understanding Regional Growth

In today's rapidly changing world, understanding the dynamics of local development and competitiveness is crucial for policymakers, researchers, and businesses...



Discover the Eerie Beauty: Strange Tales And Decadent Poems By Count Eric Stanislaus Stenbock

The realm of literature has always been a playground for the bizarre and the extraordinary, often becoming a sanctuary for those who seek to escape reality's mundane...



Surviving Duluth's Winter with an Electric Motorcycle: An Unforgettable Commuting Experience

Winter in Duluth, Minnesota is renowned for its extreme weather conditions. The city experiences bone-chilling temperatures, heavy snowfall, and icy roads that often deter...




Safer At Home: 10 Essential Tips for Creating a Safe and Comfortable Haven

With the world facing unprecedented challenges due to the COVID-19 pandemic, staying at home has become the new norm. As we adapt to these extraordinary circumstances, it is...



Pillowland Laura Wacha - Experience the Ultimate Dreamland of Comfort

Welcome to Pillowland Laura Wacha, where dreams are born, and relaxation knows no bounds! In this article, we will take you on an enchanting journey through the magical...



The Forgotten Hero: Eamonn Ceannt - A Beacon of Hope in Ireland

When we think of the heroes who fought valiantly for Ireland's freedom during the Easter Rising of 1916, names like Patrick Pearse and James Connolly often come to mind....