The Round Tower Windsor Castle Cross Stitch Pattern

The Round Tower at Windsor Castle is an iconic symbol of British history and architectural marvel. This majestic tower stands tall, rising above the scenic landscape of Windsor, and holds a significant place in the hearts of British people. The Round Tower owes its existence to William the Conqueror, who initiated the construction of the Windsor Castle in the 11th century.

For cross stitch enthusiasts who love to bring historical landmarks to life through needlework, creating a cross stitch pattern of The Round Tower can be a fulfilling and rewarding experience. Not only does it allow you to pay homage to British history, but it also provides an opportunity to showcase your creativity and artistic skills. By stitching The Round Tower Windsor Castle cross stitch pattern, you can create a stunning piece of art that encapsulates the rich heritage and architectural grandeur.

The Beauty of The Round Tower Windsor Castle Cross Stitch Pattern


The Round Tower Windsor Castle cross stitch pattern is meticulously designed to capture the intricate details and exquisite beauty of this historic landmark.

Ranging from the unique circular shape to the elaborate architecture, every aspect of The Round Tower is faithfully represented in this cross stitch pattern.

The Round Tower Windsor Castle Cross Stitch

Pattern by Jonathan Black ([Print Replica] Kindle Edition)

★★★★★ 5 out of 5
Language : English
File size : 12956 KB
Screen Reader: Supported



Print length : 52 pages Lending : Enabled



When working on this pattern, you will embark on a journey that allows you to explore the rich history, royal charm, and cultural significance of the Windsor Castle. The cross stitch pattern captures the essence of the tower's stonework, majestic windows, and the intricate brickwork that makes The Round Tower a true gem of architectural splendor.

Whether you are a beginner or an experienced cross stitcher, The Round Tower Windsor Castle cross stitch pattern provides an enjoyable challenge that lets you create a masterpiece. The pattern comes with detailed instructions, color codes, and a chart that guides you through each stitch, ensuring a smooth and rewarding stitching experience.

Materials Needed and Instructions

To create The Round Tower Windsor Castle cross stitch pattern, you will need the following materials:

- Aida fabric or cross stitch fabric of your choice
- An embroidery hoop
- Tapestry or embroidery needles

- A variety of colored embroidery threads
- Scissors
- A cross stitch pattern of The Round Tower Windsor Castle

Begin by preparing your fabric and securing it tightly in the embroidery hoop. Select the desired color of threads and refer to the color codes provided in the pattern. Follow the chart and stitch each symbol accordingly, making sure to maintain the correct tension throughout your work.

Patience and attention to detail are crucial when working on intricate cross stitch patterns. Take your time and enjoy the process, as it is not just about the end result but also the therapeutic and meditative experience of stitching each delicate stitch.


The Joy of Completing The Round Tower Windsor Castle Cross Stitch Pattern

As you stitch each section of The Round Tower Windsor Castle cross stitch pattern, you will witness your creation coming to life. The vibrant colors and meticulous details will gradually emerge, giving you a sense of accomplishment and pride in your artistic endeavor.

Once you finish stitching the last stitch and admire your completed piece, you can choose to frame your cross stitch artwork. Displaying it in your home or gifting it to a loved one who appreciates the beauty of Windsor Castle can be a delightful way to showcase your talent and share the historical significance of The Round Tower.

The Round Tower Windsor Castle cross stitch pattern is not just a creative project; it is an opportunity to immerse yourself in British history and architectural

grandeur. By bringing this historic landmark to life through the artistry of cross stitch, you are preserving its beauty for generations to come. So, grab your needles, threads, and immerse yourself in the joy of stitching The Round Tower Windsor Castle cross stitch pattern!



The Round Tower Windsor Castle Cross Stitch

Pattern by Jonathan Black ([Print Replica] Kindle Edition)

★ ★ ★ ★ 5 out of 5
Language : English
File size : 12956 KB
Screen Reader : Supported
Print length : 52 pages
Lending : Enabled



Welcome to Classic Stitch

A cross stitch pattern for The Round Tower Windsor Castle.

Included is a full chart in colour together with a key and full instructions on how to complete each stitch. The charts can be made bigger on your Kindle to help to see the symbols more clearly. This pattern does include fractional stitches, with full instructions on how to work the stitches a beginner and a more experienced stitcher will be able to complete the finished picture. All that is needed is time and patience. A short history of Windsor Castle has also included. Depending on if once finished, you decide to have some of the canvass showing once framed. Then you can add your signature on the canvass, so that it will show up more. However, if you decide to add the signature as shown, you could do it using two strands of cotton, instead of the 1 strand as shown.


It is our aim at Classic Stitch, to make it so that by having all of our patterns in

digital format. Depending on whatever device you use choose to view them on, be it a mobile phone, tablet or laptop, all of your patterns can be with you at all times. So that whenever the urge to do some stitching comes over you, there will be a pattern to hand.

I have been doing cross stitch pictures since 1992, around 1994 I was encouraged to have a go at doing my own designs by my parents. My company Classic Stitch was founded in 1995, since when I have been creating my own unique range of cross stitch designs. I have been self-taught at designing and try to make each one of my designs as a work of art in their own right. I have since gone on to become a Fellow of the Royal Society of Arts (FRSA). At the time of writing so far as I know, I am the only fellow to create art using stitches. If you enjoy stitching this picture, please visit the Classic Stitch web site to view the full range of patterns. There you will find a link to take you to Amazon, where you can buy any of my ever-increasing range of books. On the web site you will be able to download a copy of a free pattern.


https://www.classic-stitch.com

Happy Stitching.



The Round Tower Windsor Castle Cross Stitch Pattern

The Round Tower at Windsor Castle is an iconic symbol of British history and architectural marvel. This majestic tower stands tall, rising above the scenic landscape of...




Performing Basic Circus Skills

Are you ready to take a leap into the thrilling world of circus skills? Jack Wiley, a master performer in the art of circus, is here to guide you...



Red Velvet: Exploring a Modern Classic by Lolita Chakrabarti

Red Velvet, written by Lolita Chakrabarti, is a modern classic that has captivated audiences worldwide. This powerful play delves into the fascinating life of Ira Aldridge,...




Exploring the Enchanting Toaff Way - A Journey Through Cynthia Voigt's Masterpiece

In the realm of young adult literature, there are only a few authors who possess the remarkable ability to transport readers into a world filled with...




Dissidence Marianne Fredriksson - The Untold Story of Brave Rebellion

When we talk about the most influential figures in the history of rebellion and defiance, there is one name that stands out – Dissidence Marianne Fredriksson....




How The Digital Changes Customer Behaviour - Unveiling the Secrets

With the rise of the digital age, the world has witnessed a rapid transformation in every sector. From healthcare to finance and retail to entertainment, digitalization has...



The Greek Cypriot Lexicon: Unraveling the Richness of the Cypriot Dialect

The Greek Cypriot dialect is a fascinating linguistic characteristic of the island of Cyprus. It represents a fusion of Greek, Turkish, and...



Unbelievable Facts About Amazing Animals

Animals are fascinating creatures that never cease to amaze us with their incredible abilities and behaviors. From the depths of the ocean to the highest...

the round tower windsor

the round tower windsor castle

inside the round tower windsor castle

the round tower pub windsor

what is the round tower at windsor used for