The Complete Step By Step Guide To Make At Home Your Medical Face Mask And

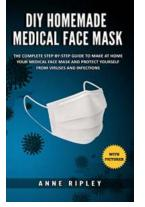
With the ongoing pandemic, the demand for medical face masks has skyrocketed. However, purchasing these masks has become increasingly difficult due to the shortage in supply. Luckily, you don't need to rely solely on storebought masks as you can now make your own at home. In this comprehensive guide, we will provide you with step-by-step instructions on how to create your very own medical face mask.

Why is it important to wear a medical face mask?

Before we dive into the process of making your own mask, let's first understand why wearing a medical face mask is of utmost importance. Medical face masks act as a barrier to prevent the transmission of infectious diseases, particularly respiratory viruses like COVID-19. They help to reduce the risk of respiratory droplets from entering your nose and mouth, which can potentially prevent you from contracting the virus.

Materials and tools you will need

To get started, gather the following materials and tools:



DIY Homemade Medical Face Mask: The Complete step-by-step guide to make at home your medical face mask and protect yourself from viruses and infections (with pictures) by Anne Ripley (Kindle Edition)

★ ★ ★ ★ ★4.5 out of 5Language: EnglishFile size: 1841 KBText-to-Speech: EnabledScreen Reader: Supported

Enhanced typesetting	1:	Enabled
Print length	;	50 pages
Lending	;	Enabled



- 100% tightly-woven cotton fabric
- Elastic straps or fabric ties
- Scissors
- Sewing machine or needle and thread
- Measuring tape

Step-by-step instructions

Step 1: Measure and cut the fabric

Measure and cut two rectangular pieces of fabric, each measuring 9 inches by 6 inches. Make sure the fabric is tightly-woven to provide adequate filtration.

Step 2: Sew the layers together

Place the two fabric pieces on top of each other, with the patterned sides facing each other. Sew along the edges, leaving a small opening on one side for turning the mask right-side out.

Step 3: Attach the elastic straps or fabric ties

Measure and cut two elastic straps or fabric ties, each measuring approximately 7 inches. Attach them to the corners of the mask, ensuring they are securely fastened.

Step 4: Turn the mask right-side out

Through the opening left in step 2, carefully turn the mask inside out so that the patterned side is now visible.

Step 5: Stitch the opening

Using a sewing machine or needle and thread, stitch the opening closed to complete your mask.

Wearing and maintaining your homemade mask

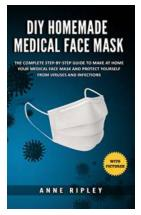
Now that you have successfully created your own medical face mask, here are some tips on wearing and maintaining it:

- Make sure the mask fits snugly but comfortably over your nose and mouth.
- Do not touch the mask once it's in place to avoid contamination.
- Wash the mask regularly with hot water and soap, and let it air dry completely before use.
- Replace the mask if it becomes damp or soiled during use.

By following this step-by-step guide, you can create your own medical face mask at home. Remember to wear your mask correctly and maintain good hygiene practices to protect yourself and others from respiratory infections. Stay safe!

> DIY Homemade Medical Face Mask: The Complete step-by-step guide to make at home your medical face mask and protect yourself from viruses and infections (with pictures) by Anne Ripley (Kindle Edition)

★ ★ ★ ★4.5 out of 5Language: EnglishFile size: 1841 KB



Text-to-Speech	;	Enabled
Screen Reader	;	Supported
Enhanced typesetting	;	Enabled
Print length	;	50 pages
Lending	;	Enabled



Do you want Maximum Protection from Deadliest Viruses and Other Infections?

Thorough hand-washing is a method used in combination with appropriate social distancing in the public, and that Homemade Face Mask is still the most advocated medical advice for healthy people to avoid acquiring virus.

Medical face masks are running dangerously low due to the rapid increase of patients and many consumers purchased personal protective equipment (PPE) to keep at home. This is why "DIY HOMEMADE MEDICAL FACE MASK", the holistic guide, was created to protect you from Pandemic Viruses and Infections.

This straight-forward book is contented with illustrative diagrams to provide you with preventive measures including how to make your Own Face mask.

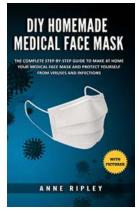
In this book you will discover:

- Why social space restricts respiratory problems;
- Types of Mask, Importance and their applications;

- How to create all useful kinds of homemade medical face mask;
- Historical details of the most dangerous airborne diseases;
- Why a filter air pocket is required and how to make it;
- The most Effective Preventive Actions toward Microorganism;
- How to Make Medical Face Mask against various viruses;
- Ways to optimize diet and immunization.


Start Taking a Great Preventive Measure Today. Make Medical mask for personal use. Donate for people you care about, and even sell them out to keep up with the High Demands.

Scroll up and Click "Buy Now" Button to get a copy.



The Complete Step By Step Guide To Make At Home Your Medical Face Mask And

With the ongoing pandemic, the demand for medical face masks has skyrocketed. However, purchasing these masks has become increasingly difficult due to the...



Memoirs Of Louis XIV And His Court And Of The Regency - Unveiling the Intrigues and Glamour!

Step into the renowned halls of the Château de Versailles, where the memoirs of Louis XIV and his court transpire. Let's embark on a journey back in time to uncover the...




My Little Cities New York - Exploring the Big Apple

Are you ready to embark on an exciting adventure to the city that never sleeps? My Little Cities New York offers an immersive and educational experience for...



The Enchanting Secrets of a New Year Masquerade Regency Romance

It is a truth universally acknowledged that a New Year Masquerade Regency Romance captivates the hearts and minds of readers, transporting...




Fantasy Action And Adventure In Grade School Math

Imagine a world where solving math problems isn't a tiresome task but an exhilarating adventure. A realm where numbers come to life, and mythical creatures guide...




Bring Your Own Sheets: A New Trend in Travel Comfort

Are you tired of traveling and not being able to sleep comfortably in hotel beds? Do you struggle with the thought of lying on unknown sheets that may not have been...



Vanishing Traces Of Jewish Galicia In Present Day Ukraine

In the early 20th century, the region now known as western Ukraine was home to a thriving Jewish community. But today, the traces of this oncevibrant culture are rapidly...



Four Wheelin Elizabeth Allen: Exploring Adventure in Nature

Are you an adrenaline junkie seeking thrilling adventures in the great outdoors? Look no further! Elizabeth Allen, the renowned explorer and Four Wheelin enthusiast, knows...