
# Making Stunning And Beautiful Large Scale Wall Hanger Table Runner Plant Holder



Are you looking for a creative and unique way to decorate your walls? Do you want to bring some life to your space with a touch of nature? Look no further than the stunning and beautiful large scale wall hanger table runner plant holder. This

easy-to-make DIY project will not only add a vibrant and natural element to your home but also serve as a conversation starter among your guests.

The large scale wall hanger table runner plant holder is the perfect way to showcase your favorite plants in a stylish and eye-catching manner. Whether you have an indoor garden or want to display a few plants that bring joy to your life, this project will allow you to create a visually stunning and breathtaking wall display.



MACRAME FOR BEGINNERS: Making stunning and beautiful large scale Wall Hanger, Table Runner, Plant Holder Hanger, Bead Chandelier and Ombre Lampshade with step-by-step tutorials +

**photos** by Dorothy Wilks (Kindle Edition)

4.1 out of 5

Language : English

File size : 28515 KB

Text-to-Speech : Enabled

Enhanced typesetting : Enabled

Print length : 76 pages

Lending : Enabled

Screen Reader



: Supported

#### **Materials Needed:**

To make your large scale wall hanger table runner plant holder, gather the following materials:

- Wooden dowels
- Jute rope

- Plant pots or containers
- Drill
- Screws
- Paint or stain (optional)
- Painter's tape (optional)

## **Step 1: Measuring and Cutting**

Start by measuring the desired length of your wall hanger. Consider the available wall space and the number of plants you wish to display. Once you have the measurements, cut the wooden dowels accordingly. These dowels will serve as the base of your wall hanger.

## **Step 2: Creating the Framework**

Using a drill, create holes in the wooden dowels to attach the jute rope. Ensure that the holes are evenly spaced and aligned on each dowel. The number of holes will depend on the plants you intend to display.

## **Step 3: Attaching the Jute Rope**

Thread the jute rope through the holes in the wooden dowels, making sure to leave enough excess rope on each end for hanging. Use knots to secure the rope in place, preventing the dowels from sliding out.

## **Step 4: Preparing the Plant Containers**

If your plant containers do not have holes for drainage, use the drill to create small holes at the bottom. This will prevent water from pooling in the containers and damaging your plants.

## **Step 5: Hanging the Wall Hanger**

Find the perfect spot on your wall to hang the large scale wall hanger table runner plant holder. Use screws to secure the dowels onto the wall, making sure they are sturdy and can bear the weight of the plants.

## **Step 6: Adding the Plants**

Place your potted plants or containers onto the dowels, arranging them as desired. You can mix different types of plants or stick to a specific theme, such as succulents or flowering plants. Get creative and experiment with different sizes and shapes to achieve a visually pleasing arrangement.

## **Step 7: Optional Finishing Touches**

If you want to add a personal touch to your large scale wall hanger table runner plant holder, consider painting or staining the wooden dowels. You can also use painter's tape to create patterns or designs before applying the paint or stain.

Once the paint or stain is dry, step back and admire your stunning and beautiful large scale wall hanger table runner plant holder. The combination of natural greenery and rustic wooden dowels will transform any wall into a focal point of your home.

The large scale wall hanger table runner plant holder is an exceptional way to infuse nature into your living space while adding a touch of elegance. Creating a wall hanger allows you to showcase your plant collection and turn an ordinary wall into a captivating display of life and color. So, grab your tools, gather your materials, and let your creativity flourish as you embark on this exciting DIY project.



MACRAME FOR BEGINNERS: Making stunning and beautiful large scale Wall Hanger, Table Runner, Plant Holder Hanger, Bead Chandelier and Ombre Lampshade with step-by-step tutorials +

**photos** by Dorothy Wilks (Kindle Edition)

★★★★★ 4.1 out of 5

Language : English

File size : 28515 KB

Text-to-Speech : Enabled

Enhanced typesetting : Enabled

Print length : 76 pages

Lending : Enabled

Screen Reader : Supported



This is an exciting and great project that will require the use of yarn cords, beads, ombre ,clay pots etc, to create beautiful works that can be used in your homes, offices, rooms or dining table or be given out as a gift.


This project is really easy to make. Feel relaxed, don't panic and put the ideas in this book into proper use, then watch out for your best resin macramé projects created!

**GET YOUR COPY TODAY** 



## Kinect For Windows SDK Programming Guide: Unleashing the Power of Motion Sensing Technology

Are you ready to dive into the exciting world of Kinect for Windows SDK programming? With its advanced motion sensing technology, Kinect offers limitless possibilities for...



# Mix And Measure Can Read Level: Unlocking the Secrets of Baking Precision

Have you ever wondered why some bakers achieve consistently scrumptious results while others struggle? The answer lies in the mix and measure can read level...




# Making Stunning And Beautiful Large Scale Wall Hanger Table Runner Plant Holder

Are you looking for a creative and unique way to decorate your walls? Do you want to bring some life to your space with a touch of nature? Look no further than the stunning...



# Left Handed Crochet Tutorial: Master the Art of Crocheting with Your Left Hand

Crocheting is a wonderful hobby that allows you to create beautiful, handmade items. However, for left-handed individuals, learning this craft can sometimes be challenging....




# Improving Patient Safety Patient Flow And The Bottom Line Second Edition: A Comprehensive Guide

When it comes to healthcare, ensuring patient safety should always be a top priority. In the fast-paced and complex world of healthcare delivery, any lapse in patient safety...



# Vintage Treasures: Little Quilts For Reproduction Fabrics

In the world of quilting, vintage treasures hold a special place. They embody nostalgia, craftsmanship, and the sheer dedication of countless hours spent stitching together...



# DK Eyewitness Top 10 Orlando Pocket Travel Guide - Your Ultimate Travel Companion

Planning a trip to Orlando? Look no further than the DK Eyewitness Top 10 Orlando Pocket Travel Guide. This compact guidebook is designed to provide you with all the...



# The Crochet Works Of Maria Merlino: Crochet Pineapple Nursing Shawl Pattern

Are you a nursing mother or do you know someone who is? If so, you are familiar with the need for privacy and comfort while nursing in public. The Crochet Works Of Maria...