How To Make Lovely And Unique Blankets For Your Children

Blankets are not just a source of warmth and comfort for children but can also serve as a cherished keepsake for years to come. Creating unique and personalized blankets for your children allows you to add a touch of love and creativity to their everyday lives.

Choosing the Right Materials

The first step in making a lovely and unique blanket for your children is selecting the right materials. Depending on your preference and the intended use of the blanket, you can choose anything from soft and cozy fleece to elegant and durable cotton.

Consider the sensory experience you want to create for your child. If they enjoy tactile stimulation, opt for materials with different textures such as minky or faux fur. Additionally, keep in mind the color scheme and theme you want to incorporate into the blanket to make it truly unique.



Blanket Crochet Patterns: How to Make Lovely and Unique Blankets for Your Children

by David Hilliam (Kindle Edition)

🔶 🚖 🚖 🌟 🛔 4 out of 5		
Language	;	English
File size	;	16569 KB
Text-to-Speech	;	Enabled
Screen Reader	;	Supported
Enhanced typesetting	;	Enabled
Print length	;	51 pages
Lending	;	Enabled



Remember to wash and prep your chosen materials before starting your project to ensure longevity and softness.

Designing and Personalizing the Blanket

The next step in creating a lovely and unique blanket is adding a personal touch. There are numerous ways to do this, depending on your skills and preferences. Here are a few ideas:

1. Applique and Embroidery: Add your child's name, initials, or favorite cartoon characters using applique or embroidery techniques. This not only adds a personal touch but also enhances the visual appeal of the blanket.

2. Photo Transfer: Consider incorporating special memories by transferring photos onto the fabric using iron-on transfer paper. This allows you to create a sentimental keepsake that your child can cherish forever.

3. Patchwork: If you enjoy quilting, consider creating a patchwork blanket by sewing together colorful fabric squares. This technique allows you to experiment with different patterns, colors, and textures.

4. Handprint or Footprint: Capture your child's precious handprints or footprints on the blanket using fabric paints. This adds a personal touch and creates a lasting memory of their growth.

5. Crochet or Knitted Accents: If you have crochet or knitting skills, you can add beautiful accents such as edging, flowers, or motifs to your child's blanket. This adds a unique touch and showcases your craftsmanship.

Adding Extra Comfort and Warmth

Ensure your child's blanket provides maximum comfort and warmth by considering the following:

1. Size: Make sure the blanket is an appropriate size for your child's age and preferences. You may want to create different sizes as they grow.

2. Layers: For colder climates or winter months, consider adding an extra layer of batting or fleece between the front and back layers of the blanket. This provides extra insulation and warmth.

3. Weighted Blankets: If your child benefits from deep pressure stimulation, consider creating a weighted blanket by adding small beads or pellets into the blanket's inner layers. This can promote relaxation and improve sleep quality.

4. Personalized Pockets: As an added touch, you can sew small pockets into the blanket where your child can store treasures or small toys. This adds a hint of playfulness and practicality.

Caring for the Blankets

To ensure the longevity of your lovely and unique blankets, it's essential to follow the appropriate care instructions:

1. Washing: Check the washing instructions of your chosen materials before washing the blanket. Use gentle detergent and avoid using bleach or harsh chemicals that can damage the fabric or colors.

2. Drying: Air drying is generally recommended to preserve the fabric's softness. However, if using a dryer, set it on a delicate or low heat setting to prevent shrinking or damage. **3. Storage:** When not in use, fold the blankets neatly and store them in a dry and clean place, away from direct sunlight, to prevent color fading or fabric deterioration.

Inspiring Your Children with Unique Blankets

The process of making lovely and unique blankets for your children goes beyond the act of creation. It offers a wonderful opportunity to bond with your child, inspire their creativity, and create lasting memories.

Encourage your child to participate in the design process by choosing colors, patterns, or even helping with simple tasks like choosing fabrics or cutting shapes. This involvement fosters a sense of pride and ownership in the final product.

Moreover, using the blanket as a storytelling tool can engage your child's imagination and spark their curiosity. Encourage them to create stories or characters associated with the design elements of the blanket, making it a versatile tool for play and learning.

In

Creating lovely and unique blankets for your children is a creative and rewarding endeavor that will provide warmth, comfort, and countless memories. By choosing the right materials, adding personal touches, and considering extra comfort features, you can make blankets that are truly one-of-a-kind.

Investing time and love into crafting these special blankets for your children not only celebrates their uniqueness but also strengthens the bond between you. Get started today and create a treasured masterpiece that your child will cherish for years to come!



Blanket Crochet Patterns: How to Make Lovely and Unique Blankets for Your Children

by David Hilliam (Kindle Edition)

🚖 🚖 🚖 🚖 🛔 4 out of 5		
Language	: English	
File size	: 16569 KB	
Text-to-Speech	: Enabled	
Screen Reader	: Supported	
Enhanced typesetti	ing : Enabled	
Print length	: 51 pages	
Lending	: Enabled	



If you're in the market for some baby crochet blanket ideas, we've got you covered.

What is cuter than a baby wrapped in a crochet blanket? Not much. You'll agree when you see these top crochet baby blankets. These ideas will hopefully help you decide what style, pattern, and feel you want your baby blanket to have. You will find patterns in different colors and styles, suitable for both boys and girls. They can be created as gifts and are also perfect to donate to hospitals and charities. Most of these crochet blanket patterns also work as lapghans, so you can gift them to nursing homes, not just to babies.



How To Make Lovely And Unique Blankets For Your Children

Blankets are not just a source of warmth and comfort for children but can also serve as a cherished keepsake for years to come. Creating unique and personalized blankets for...


Sukanta Das Genaro J. Martinez *Editors*

Proceedings of First Asian Symposium on Cellular Automata Technology ASCAT 2022

D Springer


Proceedings of First Asian Symposium on Cellular Automata Technology: Unveiling the Future of Computational Science

Cellular automata, a concept developed by John von Neumann and Stanislaw Ulam in the 1940s, has emerged as a powerful tool in the domain of computational science. It has...



If My Name Was Amanda: A Journey of Identity and Self-Discovery

Have you ever wondered what it would be like if your name was different? Would it change the way people perceive you? Would it alter the course of your...




Poster Quilts With Patrick Lose: Creating Art That Transcends Traditional Quilting

When it comes to quilting, we often envision traditional designs, carefully stitched patterns, and cozy blankets to wrap ourselves in on chilly evenings....




Supergirl Takes Off: DC Super Friends Step Into Reading

If you are a fan of superheroes, empowering stories, and engaging reads, then look no further! "Supergirl Takes Off: DC Super Friends Step Into...



Uncover the Dark Genius: Edgar Allan Poe -The Complete Collection

Edgar Allan Poe is known as one of the greatest American writers and a master of the macabre. His works have been captivating readers for over...



The Exquisite Needlework Of The Embroiderers Guild Collection: A Patchwork of Artistic Mastery and Timeless Beauty

Needlework has long served as a means of expression, encapsulating the creativity and dedication of artisans throughout history. Amongst the vast tapestry of needlework...

"Then Ozzie Said to Harold..."



The Best Chicago White Sox Stories Ever Told: Exploring the Most Memorable Moments in Sports History

The Chicago White Sox have a long and storied history in Major League Baseball. Founded in 1901, this iconic team has captivated fans with its thrilling victories,...