
How To Draw Wild Animals: Unleash Your Inner Artist



Are you fascinated by the beauty of wild animals? Have you ever wanted to recreate their essence on paper? Look no further! In this comprehensive guide, we will teach you how to draw various wild animals effortlessly. Whether you are

a beginner or an experienced artist, these step-by-step tutorials will help you unleash your inner artist and capture the spirit of wildlife.

So grab your pencils, erasers, and sketchbooks, and let's embark on this exciting journey of discovering how to draw wild animals.




How to draw Wild animals: Easy drawing with reverse engineering by Jennifer Stafford (Kindle Edition)

★★★★★ 4.5 out of 5
Language : English
File size : 10673 KB
Text-to-Speech : Enabled
Screen Reader : Supported
Enhanced typesetting: Enabled
Print length : 333 pages
Lending : Enabled



Why Drawing Wild Animals is a Rewarding Experience



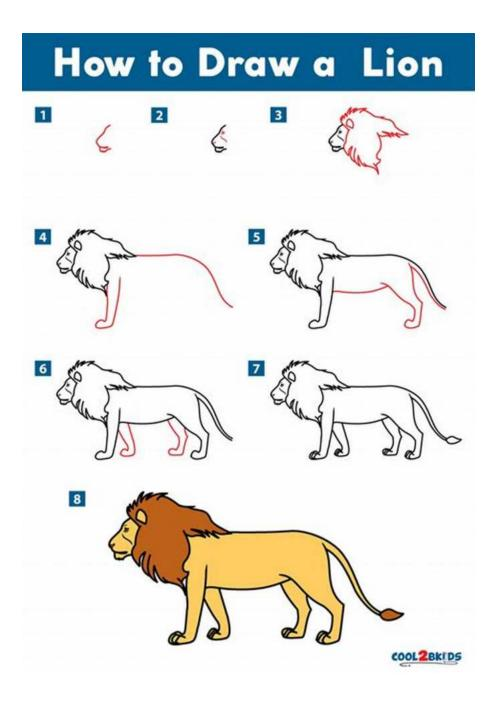
Drawing wild animals offers a unique and rewarding experience for artists. It allows you to delve into the intricate details of each creature, understand their anatomy, and appreciate their natural beauty. Through art, you can bring these magnificent creatures to life, and each stroke of your pencil becomes a celebration of their existence.

Moreover, drawing wild animals enhances your observation skills. It teaches you to closely observe their movements, postures, and expressions. This attentiveness not only improves your artistic abilities but also deepens your connection with nature.

Step-by-Step Tutorials: Learn to Draw Wild Animals

In the following sections, we will guide you through step-by-step tutorials on drawing some popular wild animals. From majestic lions to graceful cheetahs, we have covered a range of diverse species to nurture your artistic skills. Let's get started!

Lion



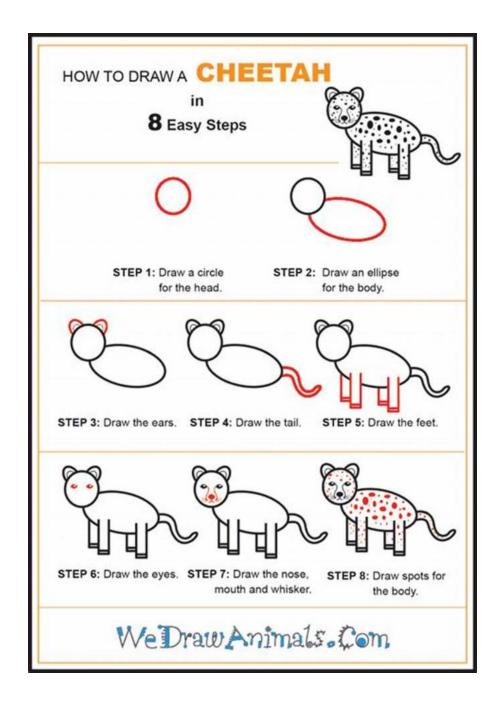
The king of the jungle, the lion, possesses an aura of power and majesty. In this tutorial, we will demonstrate how to capture the lion's regal presence on paper, from its fierce eyes to its flowing mane. Get ready to create a masterpiece fit for the king!

- 1. Start by outlining the lion's head shape.
- 2. Add details to the face, focusing on the eyes, nose, and mouth.

- 3. Sketch the lion's mane, paying attention to its texture and volume.
- 4. Draw the lion's body, emphasizing its muscle structure.
- 5. Complete the drawing by adding the tail and other final details.

By following these simple steps, you will have a magnificent lion drawing that showcases its majestic presence.

Cheetah



Known for its unparalleled speed and elegance, the cheetah is an extraordinary creature to draw. In this tutorial, we will guide you through each step to capture the cheetah's sleek and agile body, ensuring every detail is accurately portrayed.

- 1. Begin by outlining the cheetah's head and body proportions.
- 2. Add facial features, including the eyes, nose, and mouth.

- 3. Focus on sketching the cheetah's signature coat patterns.
- 4. Add details to its muscular body, incorporating its long tail.
- 5. Finalize the drawing by filling in the eyes and other finer details.

By following these instructions, you will have a remarkable cheetah drawing that truly captures its essence.

Tips and Techniques for Drawing Wild Animals

To further enhance your artistic skills in drawing wild animals, here are some valuable tips and techniques:

- Study the animal's anatomy: Understanding the structure and proportions of the animal's body will help you create more accurate and realistic drawings.
- Practice shading and texturing: Use different shading techniques to add depth and dimension to your drawings. Experiment with creating various textures such as fur, feathers, or scales.
- Observe real-life references: Watch documentaries, visit zoos, or study highquality photographs to observe wild animals in their natural habitat. These references will provide valuable insights into their behavior, posture, and distinctive features.
- Experiment with different mediums: Explore various art mediums such as graphite pencils, colored pencils, watercolors, or pastels to find the one that best suits your style and desired effect.
- Practice regularly: Like any skill, drawing wild animals requires practice. Set aside dedicated time for regular drawing sessions to improve your technique


Share Your Wild Animal Creations



Drawing wild animals is an incredible journey that allows you to express your creativity and connect with the natural world. We encourage you to showcase your artwork and share it with the world. Organize an art exhibition, create an online portfolio, or simply share your drawings on social media using

#WildAnimalArt. Let your talent shine and inspire others to embark on their own artistic adventures.

Remember, the key to mastering the art of drawing wild animals lies in practice, patience, and perseverance. So grab your sketchbook, let your imagination run wild, and embark on this artistic endeavor today!



How to draw Wild animals: Easy drawing with reverse engineering by Jennifer Stafford (Kindle Edition)

★★★★★ 4.5 out of 5

Language : English

File size : 10673 KB

Text-to-Speech : Enabled

Screen Reader : Supported

Enhanced typesetting: Enabled

Print length : 333 pages

Lending : Enabled



This book will teach you in a simple way how to draw anime of all kinds.

It starts with the basics and teaches you step by step the process of drawing Anime in a fun way.

This book will teach your child how to draw, step by step, with the simplest possible approach... using simple stroke shapes with pictures. Each tutorial makes learning to draw as simple as possible.

This book does just that... makes drawing fun and easy for everyone. This book will turn your child into the artist they want to


be. Each drawing lesson is designed in a step-by-step process. Each tutorial is broken down into the simplest steps that can be followed by most people.

This book is for boys and girls, and is good for children and adults of most ages, but is best for children ages 9 to 12 - but whether your kids are 7, 8, 9, 10, 11, 12, 13, 14, 15, 16, etc, everyone will have fun trying these drawing tutorials. Have fun drawing all day long!




The Nature Girls Aki: Unveiling the Secrets of the Enchanting Wild

The Nature Girls Aki are a group of fierce and adventurous young women who are dedicated to exploring the wonders of the wild. With their boundless enthusiasm and...



Discover the Hidden Gems: Take Me To My Paradise

If you are looking for an escape from the hustle and bustle of everyday life, where you can unwind and find peace amidst stunning natural landscapes, look no further. Take Me...




How To Draw Wild Animals: Unleash Your Inner Artist

Are you fascinated by the beauty of wild animals? Have you ever wanted to recreate their essence on paper? Look no further! In this comprehensive...




Game On: Relentlessly Pursue Your Dreams

Have you ever had a dream that seemed so out of reach, yet so compelling that you couldn't stop thinking about it? Something that kept you up at night, fueling...



Intriguing Day Trips from Raleigh-Durham: Exploring the Hidden Gems of North Carolina

Are you tired of the routine city life in Raleigh-Durham? Do you yearn for a change of scenery and new adventures? Look no further, because in this article, we will take you...




Comprehensive And Phased Beginner Guide To Allowing You To Use All The Features!

Are you ready to unlock the full potential of your device? Whether you're a tech whiz or a beginner, this comprehensive and phased guide will empower you to utilize all the...



Unleash Your Creativity with the Shamrock Crochet Pattern: A Modern Irish Crochet Lace Pattern

Crocheting is an incredibly versatile and rewarding craft. From simple scarves to intricate doilies, crochet offers a world of possibilities for creators...



Activities For Group Leaders, Therapists, And Trainers: 50 Exercises Trilogy

Are you a group leader, therapist, or trainer looking for a comprehensive resource to engage, motivate, and facilitate growth in your participants? Look no further! In this...

how to draw wild animals book