Experience Boho Chic with This Gorgeous Flat Stitch Shoulder Bag Crochet Pattern!



Are you ready to elevate your boho fashion game? With this stunning Flat Stitch Shoulder Bag Crochet Pattern, you can add a touch of bohemian flair to any outfit. Whether you're heading to a music festival, a beach party, or simply

running errands around town, having this beautiful crochet bag by your side will make you feel stylish and confident.

The boho trend has been taking the fashion world by storm, and for good reason. It's all about embracing a free-spirited, eclectic, and relaxed style. The boho look is characterized by its vibrant colors, intricate patterns, and unique accessories. And what better way to showcase your boho-inspired style than with a handmade crochet bag?



Boho Flat Stitch Shoulder Bag Crochet Pattern : Using tshirt yarn and double-ended crochet hook

by Kristen Stein (Kindle Edition)

★★★★★ 4.2 out of 5
Language : English
File size : 8605 KB
Text-to-Speech : Enabled
Screen Reader : Supported
Enhanced typesetting : Enabled
Print length : 33 pages

Lending



: Enabled

With this crochet pattern, you'll be able to create a gorgeous flat stitch shoulder bag that perfectly captures the essence of boho chic. The flat stitch technique creates a beautiful textured pattern, adding depth and dimension to the bag's design.

One of the best things about this pattern is its versatility. You can customize your bag by choosing your favorite yarn colors to reflect your personal style. Opt for

earthy tones such as rust, olive, and mustard for a more bohemian look, or go for bold and vibrant colors to make a statement. The choice is yours!

The shoulder bag is the ideal size for carrying all your essentials, such as your phone, wallet, keys, and some makeup. It features a spacious main compartment and a convenient inner pocket for smaller items. The braided shoulder strap adds an extra touch of boho charm, making it comfortable to carry around all day long.

Don't worry if you're new to crochet - this pattern is beginner-friendly. With detailed step-by-step instructions, you'll be able to create your own boho flat stitch shoulder bag in no time. The pattern includes written instructions, as well as clear diagrams to guide you through the process. If you get stuck, there are also video tutorials available online to help you along the way.

Imagine the satisfaction of completing this beautiful bag and showcasing your crochet skills. Not only will you have a unique accessory that you can proudly wear, but you'll also have a conversation piece that will surely turn heads and spark compliments. You'll be able to say, "Thanks, I made it myself!"

But the benefits of this pattern don't stop at the finished product. Crocheting has numerous therapeutic benefits that can help reduce stress and improve overall well-being. The rhythmic and repetitive motions of crochet have a calming effect on the mind, allowing you to unwind and focus on the present moment.

Additionally, crochet offers a sense of accomplishment and pride when you see your hard work come to life. It's a wonderful way to express your creativity and connect with a larger crafting community. You can even gift your handmade bag to a loved one and bring joy to their day.

So, what are you waiting for? Embrace your inner boho spirit and get started on this fabulous Flat Stitch Shoulder Bag Crochet Pattern. Explore the world of crochet and create a stunning accessory that will elevate your style and ignite your passion for crafting. Experience the joy of boho chic!



Boho Flat Stitch Shoulder Bag Crochet Pattern : Using tshirt yarn and double-ended crochet hook

by Kristen Stein (Kindle Edition)

★★★★★ 4.2 out of 5
Language : English
File size : 8605 KB
Text-to-Speech : Enabled
Screen Reader : Supported
Enhanced typesetting : Enabled
Print length : 33 pages

Lending : Enabled



As written the completed bag is 9"(22.5cm) wide across, 7"(17.5cm) tall and opens 3"(7.5cm) wide (unstretched). The strap is 33" (82.5cm) long and drops about 15"(37.5cm) from the shoulder.


This pattern uses a simple 2-way stitch using a double-ended crochet hook to create a beautiful crocheted bag with a handwoven look. Any chunky yarn will work for this stitch, but I recommend using flat ribbon, zpagetti, tape or tshirt yarn as they work well with the vertical loops created in this stitch. The vertical flat stitch created in this pattern is similar to the Gobelin stitch in needlepoint or the full stitch in Tunisian crochet. But rather than work with Tunisian forward and reverse passes, we will combine these steps into one 2-way stitch using both ends of the hook. I have created a companion video to demonstrate this stitch. It

is quite easy once you get the hang of it. This is a quick and easy project that even a beginner with basic crochet skills can do. You do not need to know Tunisian Crochet to be able to complete this project.




Experience Boho Chic with This Gorgeous Flat Stitch Shoulder Bag Crochet Pattern!

Are you ready to elevate your boho fashion game? With this stunning Flat Stitch Shoulder Bag Crochet Pattern, you can add a touch of bohemian flair to any outfit. Whether...



The Dawn Of The Cities Zero: A Sustainable Urban Future

As the world grapples with the challenges of urbanization and climate change, a new era dawns upon us - the era of cities zero. This rapidly growing concept envisions cities...



The Ultimate Guide To The Weird, Wonderful, And Obscure That Will Leave You Astonished!

Are you tired of following the same mundane routines, day in and day out? Have you ever wondered about the unusual, the remarkable, and the bizarre that lie beneath the...




Unlocking Success: The Ultimate Digital Social Marketing Strategy Guide

Are you tired of struggling to make your brand stand out in the digital world? Do you dream of harnessing the power of social media to boost your customer base and drive...




Age Of Deception: Unraveling the Secrets of The Firebird Chronicles

The Firebird Chronicles, a nail-biting fantasy series that has captivated readers with its intricate plot twists and magical world-building, continues to astound with its...



How To Code a Rollercoaster: An Exciting Journey into Programming

Rollercoasters have always been a thrilling and exhilarating experience. The twists, turns, and adrenaline rush they provide make them a popular attraction in...



Unveiling the Untold Stories: The Life and Legacy of Robert Frost

Robert Frost, a name that resonates with the rich tapestry of American literature, is celebrated as one of the greatest poets of the 20th century. His compelling poetry...



Essential Marketing Advertising Tips And Tricks For Skyrocketing Your Followers

In today's competitive digital landscape, it has become more crucial than ever for businesses to boost their online presence. With the rapid growth of social media platforms...