Color Schemes Layouts And Edge Finishes For 30 Unique Looks

The choice of color schemes, layouts, and edge finishes can greatly impact the overall aesthetic appeal of any space. Whether you are renovating your home, designing a new office, or revamping a restaurant, careful consideration of these elements can help create a unique and visually stunning environment. In this article, we will explore 30 different color schemes, layouts, and edge finishes that can elevate your space and leave a lasting impression.

Color Schemes


The right choice of color scheme can evoke different emotions and set the tone for your space. From bold and vibrant to calming and sophisticated, here are ten color schemes that can transform any room:

- 1. Warm Neutrals: Create a cozy and inviting atmosphere with shades of beige, taupe, and warm grays.
- 2. Monochromatic Elegance: Use varying shades of a single color for a sleek and sophisticated look.
- 3. Vibrant Accents: Combine a neutral base with pops of bold and vibrant colors to create a lively and energetic space.
- 4. Nature's Palette: Incorporate earthy tones such as greens, browns, and blues for a calming and peaceful ambiance.
- 5. Timeless Black and White: A classic color palette that exudes simplicity and elegance.

- Bold Contrasts: Pair complementary colors for a visually striking and dynamic space.
- 7. Tropical Paradise: Embrace colorful hues inspired by tropical landscapes for a playful and lively environment.
- 8. Pastel Dream: Soft pastel shades create a delicate and serene atmosphere.
- 9. Industrial Chic: Utilize a combination of grays, metallics, and rustic elements for a trendy and modern industrial look.
- Coastal Retreat: Beach-inspired blues, whites, and sandy tones create a relaxed and airy coastal atmosphere.

Layouts

The layout of a space determines its flow, functionality, and visual appeal. Here are ten different layout options that can transform your space:



10 Granny Squares 30 Blankets: Color schemes, layouts, and edge finishes for 30 unique looks

by Margaret Hubert (Kindle Edition)

★★★★ 4.7 out of 5

Language : English

File size : 67689 KB

Text-to-Speech : Enabled

Screen Reader : Supported

Enhanced typesetting: Enabled

Print length : 128 pages



1. Open Concept: Remove walls and create a seamless flow between rooms for a spacious and interconnected feel.

- 2. Gallery Style: Optimize wall space by arranging artwork or photographs in a gallery-like manner for an artistic touch.
- 3. Split-Level: Add depth and dimension by incorporating split levels into your space for a unique and visually interesting layout.
- 4. Minimalist Zen: Embrace simplicity and declutter your space to create a calming and Zen-like environment.
- 5. L-Shaped: Ideal for maximizing corner spaces, this layout provides flexibility and functionality.
- 6. Formal Symmetry: Achieve a sense of balance and elegance by using symmetrical elements throughout your space.
- 7. Eclectic Mix: Combine different styles, patterns, and textures for a vibrant and eclectic look.
- 8. Functional Zones: Divide your space into specific functional areas to optimize the usability of the room.
- 9. Linear Flow: Create a sense of continuity by arranging furniture and decor in a linear fashion.
- 10. Circular Arrangement: Foster conversation and create a cozy atmosphere by arranging furniture in a circular layout.

Edge Finishes

The finishing touches, such as edge finishes, can significantly enhance the overall look and feel of a space. Here are ten edge finishes that can add a touch of style and sophistication:

1. Bullnose: Rounded edges that create a smooth and seamless transition.

- 2. Mitered: A precise 45-degree angle cut that gives a polished and premium appearance.
- 3. Chiseled: Rough and textured edges that add a rustic and natural touch.
- 4. Beveled: Angled edges that create a sleek and modern look.
- 5. Ogee: S-shaped edges that exude elegance and sophistication.
- 6. Waterfall: A smooth and continuous edge that flows seamlessly from the top to the sides.
- 7. Knife-Edge: A sharp and clean edge that adds a contemporary and minimalistic touch.
- 8. Bullnose with a Twist: Combine the classic bullnose edge with a subtle twist for a unique and eye-catching finish.
- 9. Scallop: Concave edges that can add a playful and whimsical element to your space.
- Pencil: A thin and rounded edge that offers a subtle and delicate finishing touch.

By carefully selecting color schemes, layouts, and edge finishes, you can create a space that reflects your personal style and leaves a lasting impression on anyone who enters. Whether you prefer a cozy and warm atmosphere or a bold and vibrant aesthetic, the possibilities are endless when it comes to designing your dream space. Explore these 30 unique looks and let your creativity soar!



10 Granny Squares 30 Blankets: Color schemes, layouts, and edge finishes for 30 unique looks

by Margaret Hubert (Kindle Edition)

★ ★ ★ ★ ★ 4.7 out of 5
Language : English

File size : 67689 KB

Text-to-Speech : Enabled

Screen Reader : Supported

Enhanced typesetting : Enabled

Print length : 128 pages



Crochet up to 30 creative blankets that start from just 10 granny squares!


The granny square is the perfect foundation for countless projects and is unparalleled for its portability, versatility, and endless variety. Using only 10 granny squares selected from The Granny Square Book and Granny Square Flowers, Margaret Hubert shows how you can crochet 30 completely different blankets. Each square is used three times with different yarns, color schemes, motif arrangements, and edge finishes.

You'll be amazed at the versatility of these squares! You can crochet blankets that are perfect for babies, boys, girls, college kids, and grown-ups. Some are crazy, colorful, and fun; others are serene, classic, and sophisticated. Crochet them for bedrooms, family rooms, or dorms. 10 Granny Squares 30 Blankets provides enough designs to keep you crocheting blankets for everyone and every reason for years to come!



Color Schemes Layouts And Edge Finishes For 30 Unique Looks

The choice of color schemes, layouts, and edge finishes can greatly impact the overall aesthetic appeal of any space. Whether you are renovating your home, designing a new...



VW Transporter T4 Workshop Manual Diesel 2000-2004: The Ultimate Guide for Diesel Models

Are you a proud owner of a VW Transporter T4 Diesel model from 2000 to 2004? Do you want to have a comprehensive workshop manual that will enable you...




Fortune Telling Self Help: Unleash Your Hidden Potential and Seize Control of Your Destiny!

Do you often find yourself wondering what the future holds? Are you keen on uncovering your unique purpose in life? Look no further! With the help of fortune telling...




Discover the Inspiring Journey of Shailene Woodley: From Divergent to Tris - Unveiling the True Passion Behind the Star

When it comes to rising stars in the entertainment industry, Shailene Woodley is a name that cannot be overlooked. With her exceptional talent, undeniable charm, and...




Eight Months in Belgrade: A Journey Into the Heart of Serbia

Belgrade, the capital city of Serbia, is a place that captures the imagination of travelers from all around the world. With its rich history, diverse culture, and vibrant...



Edinburgh Trams Through Time: An Exclusive Journey with Lionel Smith

Edinburgh, the enchanting capital of Scotland, is known for its rich history, captivating architecture, and vibrant culture. Over the years, the city has...



Perros Lost Tracie Thurston: The Incredible Search for Lost Dogs

Have you ever lost a beloved pet, your companion, your best friend? If you have, you know the feeling of panic, the heart-wrenching sadness, and the desperation to find...



Get Inspired By These High Performing Billboard Ad Ideas That Are Sure To Grab Attention!

When it comes to advertising, billboards have always been an effective and eye-catching medium. They capture the attention of thousands of people each day,...