
Christmas Regular Tissue Box Cover Plastic Canvas Pattern - Add Festive Cheer to Your Decor!



Christmas is a time of joy, love, and celebration. It's the perfect season to add a touch of festive cheer to your home decor. One of the simple yet effective ways to

do that is by creating a Christmas-themed regular tissue box cover using plastic canvas. This article will provide you with a comprehensive plastic canvas pattern, along with step-by-step instructions, to help you craft a unique and eye-catching tissue box cover.

The Beauty of Plastic Canvas

Plastic canvas is a versatile crafting material that allows you to create beautiful and durable items. It consists of a grid-like plastic mesh that provides a stable base for needlework. With its rigid structure, plastic canvas is perfect for creating three-dimensional objects like tissue box covers. It comes in various sizes, but for this project, we will be using the regular-sized plastic canvas.



Christmas Regular Tissue Box Cover: Plastic

Canvas Pattern by Dancing Dolphin Patterns (Kindle Edition)

****		4.4 out of 5
Language	:	English
File size	:	4878 KB
Text-to-Speech	:	Enabled
Screen Reader	:	Supported
Print length	:	4 pages



Materials Needed

- Regular-sized plastic canvas sheet
- Assorted colors of yarn (red, green, white, etc.)
- Yarn needle
- Scissors

Regular tissue box

Pattern and Instructions

Follow the pattern provided below to create your Christmas regular tissue box cover:



Step 1: Cut out the plastic canvas sheet according to the pattern above. Remember to leave some extra space at the edges for seaming.

Step 2: Thread your yarn needle with your desired color of yarn and start crossstitching the design on the plastic canvas. You can use different colors for each section to create a vibrant and festive look.

Step 3: Once you have completed the cross-stitching, fold the plastic canvas along the edges and stitch the sides together using the whipstitch technique. Make sure to leave an opening at the top for inserting the tissue box.

Step 4: Slide the regular tissue box into the cover through the opening. Adjust the cover as needed to ensure a snug fit around the box.

Step 5: Finally, tuck the excess plastic canvas at the top neatly inside the tissue box cover to give it a finished look.

Benefits of Using a Tissue Box Cover

Utilizing a tissue box cover not only adds a decorative element to your regular tissue boxes but also offers several practical benefits:

- 1. Protection: A tissue box cover helps protect the tissues from dust, dirt, and potential spills.
- 2. Convenience: The cover ensures that the tissues are easily accessible and reduces the chances of them slipping out of the box.
- 3. Customization: By creating your own tissue box cover, you can match it with your Christmas-themed decor, making your space feel more cohesive and festive.

Your Christmas regular tissue box cover using plastic canvas is now ready to enhance the festive ambiance of your living space. This simple yet creative DIY project allows you to showcase your crafting skills while adding a touch of holiday cheer to your decor. Give it a try and see how this small addition can make a big difference in sprucing up your home during the Christmas season!



Christmas Regular Tissue Box Cover: Plastic

Canvas Pattern by Dancing Dolphin Patterns (Kindle Edition)
★ ★ ★ ★ ↓ 4.4 out of 5
Language : English
File size : 4878 KB
Text-to-Speech : Enabled
Screen Reader : Supported
Print length : 4 pages




Colorful poinsettias wrap all the way around this bright, regular sized tissue box cover. Traditional Christmas colors makes it the perfect compliment to your home

decor. This design matches the Merry Christmas Boutique Tissue and the Merry Christmas Vase. Stitch this plastic canvas pattern using 7 count plastic canvas mesh and medium weight yarn.


Plastic canvas is a variation of needlepoint and other canvas work crafts, such as embroidery. Our patterns are designed to use acrylic or wool based yarns in medium or worsted weights. Because plastic canvas mesh is so rigid, it is perfect for creating 3-dimensional objects such as tissue box covers, small jewelry and trinket boxes, handbags, magnets, dolls, vases, napkin holders, wind chimes and many other types of both decorative and useful items. Dancing Dolphin Patterns have full instructions, and large full color charts.

Plastic canvas comes in different colors and with various size holes for different thicknesses of yarn. As with any textile canvas, the hole size is called count. For example, 10-count plastic canvas mesh has 10 holes per linear inch. The most common sizes are 5, 7, 10, and 14 count. It is sold most often in sheets; pre-cut shapes are available in circles, triangles and novelty shapes such as butterflies, hearts, and stars. Our patterns are designed using 7 count plastic canvas mesh.




Unveiling Corporate Sustainability Strategies in the West African Mining Industry

The West African mining industry has been thriving in recent years, attracting both local and international mining companies seeking to tap into the region's rich mineral...



Jodi Jim And Scrappy Find Robot City - The Ultimate Adventure for Robot Lovers!

Imagine a world where machines rule the land, and robots are the masters of their own destiny. Welcome to Robot City, the epicenter of all things mechanical and...




Germinal Oxford World Classics - A Timeless Masterpiece with April Hilland

April Hilland once said, "A great book is a friend that never lets you down." These words perfectly encapsulate the experience of reading Germinal, an Oxford World...



Ya Dystopian Adventure Like No Other

Are you ready to embark on a journey like no other? Step into a world filled with danger, mystery, and rebellion. "Ya Dystopian Adventure Like No Other" is an...



A Mysterious Journey: Where Oh Where Is Teddington?

Picture this: a quaint little town nestled on the banks of the River Thames with idyllic scenery and a rich history waiting to be discovered. Welcome to Teddington, a...



"Round Heads Pointed Heads Fear Misery Of The Third Reich Senora Carrar Rifles: Uncovering the Untold Stories"

During the dark and tumultuous years of the Third Reich, a story of profound bravery and resilience emerged. It revolved around a seemingly ordinary woman named Senora Carrar...

Bucharest Beyond 2020 Travel Guide

Welcome to Bucharest, the vibrant capital of Romania! Beyond the year 2020, Bucharest continues to be a destination that combines history, culture, and modernity....



Empire Of The Space Cats - The Unforgettable Journey of Amy Armstrong

The Background Story In a galaxy far, far away, there exists a captivating adventure that combines outer space, feline charm, and one...