
Bluebird Recipe Box Plastic Canvas Pattern - A Delightful Addition to Your Kitchen!

Are you a lover of all things DIY and handmade? Do you enjoy adding a touch of creativity to your kitchen? If so, then we have the perfect solution for you - the Bluebird Recipe Box Plastic Canvas Pattern! This charming pattern will not only keep your recipes organized but also add a delightful aesthetic to your kitchen countertop.

What is a Bluebird Recipe Box Plastic Canvas Pattern?

A Bluebird Recipe Box Plastic Canvas Pattern is a detailed guide that helps you create a beautiful recipe box using plastic canvas. Plastic canvas is a versatile material that allows you to create unique and intricate designs. This pattern specifically features a bluebird motif, adding a touch of nature's beauty to your kitchen setup.



Bluebird Recipe Box: Plastic Canvas Pattern

by Dancing Dolphin Patterns (Kindle Edition)

★★★★★ 4.6 out of 5
Language : English
File size : 5458 KB
Screen Reader : Supported
Print length : 73 pages



Why Should You Consider Making a Bluebird Recipe Box?

There are several reasons why you should consider making a Bluebird Recipe Box using the provided plastic canvas pattern:

- Organization: Are your recipes scattered all over the place? With a recipe box, you can keep them neatly organized in one place. The box comes with dividers, allowing you to categorize your recipes based on different cuisines, occasions, or types of dishes.
- 2. Aesthetics: The Bluebird Recipe Box is not just functional; it's a beautiful piece of art. The intricate bluebird design, created using plastic canvas, will catch everyone's attention and become a delightful addition to your kitchen decor. It's a combination of practicality and visual appeal.
- 3. Customization: When you create your own recipe box, you have full control over its design and customization. You can choose the colors that match your kitchen's theme or even add personal touches like your initials or a favorite quote. It's an excellent way to infuse your personality into your kitchen.
- 4. Handmade with Love: Handmade items hold a special place in our hearts. By creating a Bluebird Recipe Box yourself, you are adding a personal touch and pouring love into every stitch. This makes it a thoughtful gift option for friends, family, or even yourself.

How to Make a Bluebird Recipe Box Using the Plastic Canvas Pattern?

Now that you're convinced to make your own Bluebird Recipe Box, here's a stepby-step guide:

- 1. **Gather Materials:** Collect all the necessary materials mentioned in the plastic canvas pattern, including plastic canvas sheets, yarn, a tapestry needle, scissors, and a bluebird pattern guide.
- Cut the Canvas: Use the provided bluebird pattern guide to trace and cut
 out the required pieces from the plastic canvas sheets. Follow the pattern
 carefully, ensuring precise cuts.
- 3. Stitching: Embellish the canvas pieces with the desired yarn colors, carefully following the instructions mentioned in the pattern guide. It's like painting a picture with yarn!
- 4. **Assemble:** Once all the pieces are decorated, follow the instructions to assemble the final Bluebird Recipe Box. Adhere the sides, attach the dividers, and make sure everything fits perfectly.

- 5. Add Personal Touches: This is the part where you can let your creativity shine! Add any additional embellishments to personalize your recipe box further. You can use ribbons, buttons, or even small trinkets that reflect your personality.
- 6. **Enjoy Your Creation:** Once your Bluebird Recipe Box is complete, it's time to fill it with your favorite recipes. Organize them, flip through the dividers, and feel proud of your handmade creation every time you use it. Bon appétit!

In

Creating a Bluebird Recipe Box using the Plastic Canvas Pattern is not only a fun and fulfilling DIY project but also a fantastic way to add organization and beauty to your kitchen. With its intricate bluebird design and customizable options, this recipe box will surely become a cherished item in your culinary endeavors. So, grab your plastic canvas sheets, yarn, and needle, and embark on this creative journey today - your kitchen will thank you!



Bluebird Recipe Box: Plastic Canvas Pattern

by Dancing Dolphin Patterns (Kindle Edition)

: 73 pages

★★★★★ 4.6 out of 5
Language : English
File size : 5458 KB
Screen Reader: Supported

Print length



Adorable bluebirds and tiny purple flowers are a lovely addition to any kitchen. This recipe box will hold index cards and similar sized recipes. It is the perfect way to organize and store your family's favorite recipes. Stitch this plastic canvas pattern using 7 count plastic canvas mesh and medium weight yarn.


Plastic canvas is a variation of needlepoint and other canvas work crafts, such as embroidery. Our patterns are designed to use acrylic or wool based yarns in medium or worsted weights. Because plastic canvas mesh is so rigid, it is perfect for creating 3-dimensional objects such as tissue box covers, small jewelry and trinket boxes, handbags, magnets, dolls, vases, napkin holders, wind chimes and many other types of both decorative and useful items. Dancing Dolphin Patterns have full instructions, and large full color charts.

Plastic canvas comes in different colors and with various size holes for different thicknesses of yarn. As with any textile canvas, the hole size is called count. For example, 10-count plastic canvas mesh has 10 holes per linear inch. The most common sizes are 5, 7, 10, and 14 count. It is sold most often in sheets; pre-cut shapes are available in circles, triangles and novelty shapes such as butterflies, hearts, and stars. Our patterns are designed using 7 count plastic canvas mesh.




Discover the Untold Story of Mark Of The Mercians: An Anglo-Saxon Adventure Worth Reliving

Close your eyes and imagine a time when mighty kingdoms, courageous warriors, and noble quests ruled the land. Transport yourself back to the Anglo-Saxon era, where...



Today Will Be Brave - Embracing Courage in Every Moment

Do you ever wake up in the morning with a feeling of uncertainty about the day ahead? You're not alone. Many people struggle with fear and doubt, but today, we challenge...




How to Build Value Based Pricing Strategies for Maximum Profits and Customer Satisfaction

As a business owner or entrepreneur, one of the most important decisions you will make is determining the price of your products or services. Pricing strategies can greatly...



The Mesmerizing World of Slow Dancing: Suzanne Jenkins' Unforgettable Romantic Suspense Novels

When it comes to the beautiful dance between romance and suspense, few authors can capture the essence as brilliantly as Suzanne Jenkins. Her Slow...



The Untold Memories of the Golden Age of Motorcycles: Journey through Time

Have you ever wondered what it was like to be a part of the enchanting era of motorcycles? An era when these powerful machines ruled the roads, capturing the hearts of riders...




Love Kisses And Moans - Jason Naughty Stories

Are you ready to indulge in a world of passion and desire? Look no further than the tantalizing tales of Jason Naughty, the master of seductive storytelling. In...



Macrame Tutorials - Easy Way To Make For Beginners

Macrame is an ancient craft that involves creating decorative and functional items using knotting techniques. It has gained popularity in recent years, as people...



Welcome to the Grand Duchy of Luxembourg: A Bradt Travel Guide by Tim Skelton

Are you curious about exploring the charming and picturesque country of Luxembourg? Look no further! Join us on a virtual journey through the pages of the definitive travel...