10 Amazing Crochet Hat Tutorials For Holiday Season!

Are you looking to add a personal touch to your holiday gifts this year? Crocheting your very own hats can be a wonderful way to show your creativity and love for your friends and family. Whether you're an experienced crocheter or just starting to learn, these crochet hat tutorials are perfect for getting in the festive spirit. In this article, we'll explore 10 amazing tutorials that will inspire you to create beautiful and unique hats for the holiday season!

1. "Cozy Winter Wonderland Hat" Tutorial



If you're dreaming of a white Christmas, this hat is the perfect accessory to complete your winter wonderland look. With its intricate snowflake design and cozy texture, this tutorial will guide you through step-by-step instructions to create a hat that is both stylish and warm.

Crochet Hat Tutorials for Holiday: How to Make Your Holiday More Fascinating

Crochet Hat Tutorials for Holiday How to Make Your Holiday More Fascinating	by John Rich (Kindle Edition)	
	🚖 🚖 🚖 🚖 4.4 out of 5	
ATT.	Language	: English
ARREN	File size	: 28196 KB
ALLEY .	Text-to-Speech	: Enabled
Enhanced typesetting		ting: Enabled
REE BOARD	Print length	: 108 pages
all and a second se	Lending	: Enabled
	Screen Reader	: Supported




2. "Christmas Tree Pom-Pom Hat" Tutorial



Add some holiday cheer to your wardrobe with this adorable Christmas tree pompom hat. This tutorial will teach you how to crochet the perfect green hat with a cute pom-pom on top. You'll also learn how to add festive decorations like mini ornaments and garlands to make your hat truly special.

3. "Candy Cane Striped Hat" Tutorial



Get into the spirit of the season with this festive candy cane striped hat. This tutorial will show you how to create alternating red and white stripes, reminiscent of everyone's favorite holiday treat. The finished hat will be a standout piece on any winter outing.

4. "Santa Claus Hat" Tutorial



Ho ho ho! Bring the magic of Santa Claus to life with this jolly hat tutorial. You'll crochet the iconic red and white hat with a fluffy white pom-pom on top. This tutorial will even show you how to make the hat extra cozy by adding a fleece lining.

5. "Snowman Beanie" Tutorial



Who can resist a cute little snowman? This tutorial will teach you how to crochet a delightful snowman beanie complete with a carrot nose and coal eyes. Your loved ones will surely melt with joy when they receive this adorable hat as a holiday gift.

6. "Reindeer Earflap Hat" Tutorial



Embrace the spirit of Rudolph with this reindeer earflap hat tutorial. This cozy hat will not only keep you warm but also bring joy with its cute reindeer antlers and adorable earflaps. The tutorial will guide you through the process step-by-step, making it perfect for crocheters of all skill levels.

7. "Gingerbread Man Hat" Tutorial



Satisfy your sweet tooth with this gingerbread man hat tutorial. This charming hat features the classic brown color of gingerbread. The tutorial will also teach you how to add delightful frosting details and cute gumdrop buttons to bring your gingerbread man to life.

8. "Holiday Elf Hat" Tutorial




Bring some magic to the holiday season with this whimsical holiday elf hat tutorial. This hat features the classic elf design with a striped brim and a pointy top. You'll also learn how to create playful pom-poms on the ends of the hat for an extra festive touch.

9. "Warm and Cozy Cable Hat" Tutorial



If you're looking for a more classic winter look, this cable hat tutorial is perfect for you. The beautiful cable pattern adds a touch of sophistication to this cozy hat. This tutorial will walk you through each step, ensuring you can create a hat that is both stylish and warm.


10. "New Year's Eve Glitter Hat" Tutorial



Ring in the New Year with style with this festive glitter hat tutorial. This hat tutorial will show you how to add some sparkle and glamor to your celebration outfit. You'll learn how to crochet a hat with a metallic yarn or attach glittery accents to make a hat that shines as bright as the fireworks on New Year's Eve.

With these 10 amazing crochet hat tutorials, you'll have plenty of options to create personalized gifts and accessories for the holiday season. Let your

creativity shine as you crochet these beautiful hats and spread warmth and joy to your loved ones. Happy crocheting and happy holidays!



Crochet Hat Tutorials for Holiday: How to Make Your Holiday More Fascinating

by John Rich (Kindle Edition)

★★★★★ 4.4	out of 5
Language	: English
File size	: 28196 KB
Text-to-Speech	: Enabled
Enhanced typesettin	g : Enabled
Print length	: 108 pages
Lending	: Enabled
Screen Reader	: Supported




Maybe we're biased because we love it so much, but we're the kind of crochet enthusiasts who will work with yarn all year round, even when the weather is too hot to be comfortable with all that wool sitting in our laps. We're also the kind of crochet enthusiasts who will crochet hats all year round, even though you only need to wear them a few months out of the year. At least we'll be prepared and have lots of warm options once the cold weather arrives, right? There's something about holiday, though, that really kicks our crocheted hat fever into high gear, especially if a pattern involves a fun holiday theme! Check out these awesome Christmas hats that will help you get into the festive spirit using just some wool and your crochet hook! Crochet Hat Tutorials for Holiday How to Make Your Holiday More Fascinating

10 Amazing Crochet Hat Tutorials For Holiday Season!




Are you looking to add a personal touch to your holiday gifts this year? Crocheting your very own hats can be a wonderful way to show your creativity and love for your...



The International Spy: Annotated Edition by Allen Upward

Are you ready for a thrilling journey into the world of espionage and international intrigue? Look no further because we have the perfect book for you - "The...



Unleash Your Creativity: Learn The Art Of Natural Dyeing

Have you ever wondered how to create beautiful, vibrant colors...


The Vatican Strategy



Alan Champorcher

The Vatican Strategy: Unveiling the Masterplan of Alan Champorcher

When it comes to long-standing institutions with immense power and influence, few can rival the Vatican. Known as the headquarters of the...



Frommer Prague Day By Day: Your Ultimate Travel Guide to Exploring the Beautiful Capital

Welcome to Frommer Prague Day By Day, the ultimate travel guide that will take you on a magical journey through the picturesque city of Prague. Whether you are a...



The Rust Belt Vegan Kitchen: A Haven for Delicious Plant-Based Recipes, Abundance of Resources, and Inspiring Stories


Are you ready to journey into a world of mouthwatering, plant-based wonders? The Rust Belt Vegan Kitchen is your gateway to discovering delectable recipes,...

MÝ TRAVEL TO THE MIDDLE AGES A MYSTERY TO SOLVE WRITTEN BY RICH LINVILLE



My Travel To The Middle Ages: Mystery To Solve - Science Fiction And Fantasy For Adventure Seekers

Have you ever dreamt about time travel? Exploring different time periods, uncovering ancient mysteries, and unraveling the secrets of the past?...



Ravel And The Aesthetics Of Illusion: Exploring the California Studies in 20th Century Music Series

The California Studies in 20th Century Music series has been a fascinating endeavor that aims to delve deep into the works of various musical artists...